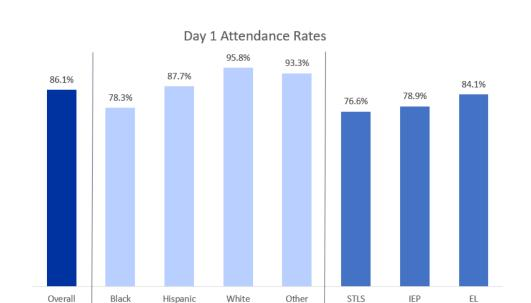
Reopening Update September Board Presentation



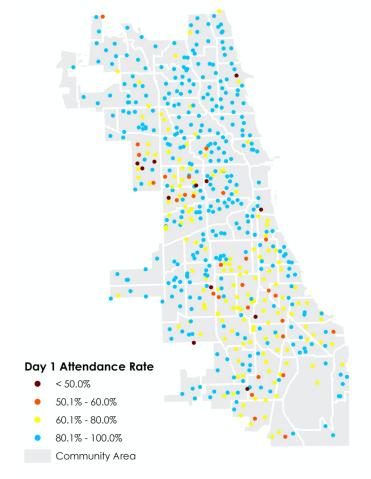
Shannon Heston Director, Enterprise Transformation Strategy



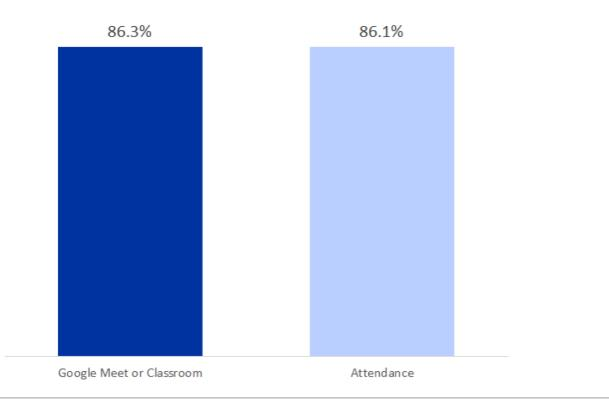
Note: Attendance rates have been updated to reflect attendance as of 9/21/2020



Attendance on Day One



Attendance and Google Activity on Day One



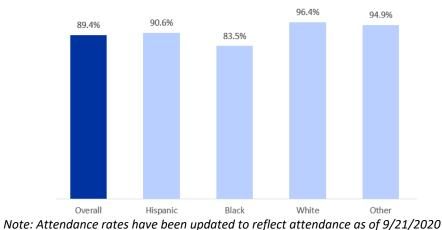


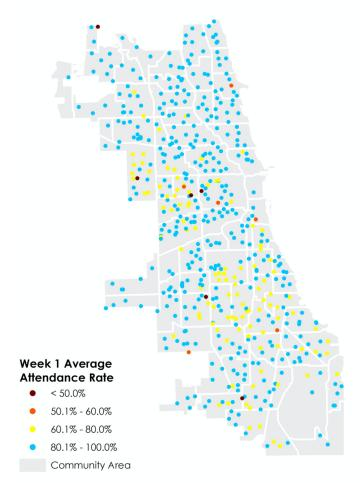
Google Activity is logged automatically when a student enrolled at a District-managed school uses CPS credentials to access Google Meet or Google Classroom. Percent of enrolled students that accessed Google Meet or Google Classroom on Day 1 (September 8th).

Attendance During Week One

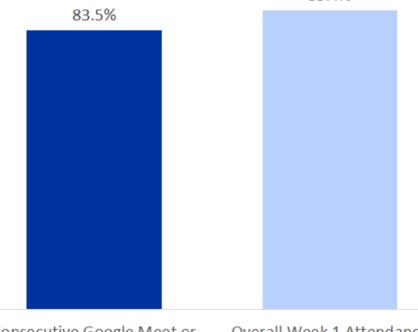
Overall Week 1	89.4%
Day 1	86.1%
Day 2	89.6%
Day 3	91.1%
Day 4	90.7%

Week 1 Attendance Rates





Percent of students that accessed Google Meet or Classroom on all instruction days during Week 1



89.4%

Consecutive Google Meet or Overall Week 1 Attendance Classroom Activity



Google Activity is logged automatically when a student enrolled at a District-managed school uses CPS credentials to access Google Meet or Google Classroom. Google activity during Week 1 only includes students with active enrollments all four days of instruction.