

CPS Budget Hearings

August 23, 2017

FY17 Budget Recap



- FY17 Amended Budget included \$5.41B of expenditures
- The Governor vetoed \$215M of state pension funding for CPS
- The State delayed \$330M of state grant funding as of 6/30/17
- These actions equated to 10% of CPS' operating budget and don't even account for the fact that the State grossly underfunds CPS compared to other school districts
- CPS was able to manage through these shortfalls through active management creating internal efficiencies, increased revenue, and market access

Structural Budget Improvement



- CPS' budget deficit has declined from \$1.1B in FY16 to a \$544M beginning deficit in FY18
 - This is despite various cost increases which have been managed down through internal efficiencies
- CPS also secured \$454M in new revenues in FY17 from state and local resources
 - \$250M new pension levy which will grow based on EAV
 - \$102M new Equity Grant from the State within GSA
 - \$74M GSA hold harmless which would continue with SB1
 - \$28M increase in the Early Childhood Grant
- These incremental revenues are structural in nature which permanently reduces the budget deficit
- With the passage of SB1, CPS anticipates further *structural* reductions to the deficit



FY18 Budget Overview

- FY18 Budget includes \$5.75B in spending and \$5.75B in resources
- This budget protects investments in the classroom and provides a 5% increase in per-pupil funding to schools compared to FY17
- Budget includes an additional \$300M of state revenue as proposed in Senate Bill 1 and \$269M of new local resources

School Funding Overview



- Schools have received \$1.9B through Student-Based Budgeting in their FY18 allocations
 - Schools receive the base rate of \$4,290 per student and weights based on grade level and diverse learner LRE categories
 - Schools also receive foundation positions (principal, counselor, clerk) and adjustments for teacher experience and multiple buildings
- Schools receive additional discretionary funding from the state (SGSA) and federal government (Title I), funds based on the percentage of low-income students at each school
- Funding for diverse learners based on student IEP needs and specialized programming (magnet, IB, bilingual) is allocated to schools in addition to the funding sources above

FY18 Budget Protects Academic Achievements



- In a landmark study of statewide educational outcomes, the University of Illinois – Chicago found that CPS students are outperforming their peers in every major racial and ethnic group throughout the state.
- In its academic progress report, CPS reported dramatic improvements since 2011 on key metrics including participation in the arts, math and reading growth, graduation rates, freshman on-track to graduate, attendance, and dropout rates. For SY15-16, the freshman on-track rate hit an all-time high of 87.4 percent, the dropout rate was cut in half to 6.8 percent and the attendance rate was 93.4 percent.
- CPS students have achieved a record high graduation rate, with 73.5 percent of students earning a diploma. The graduation rate has steadily risen over the past six years, growing more than 16 percentage points since 2011 when just over half of CPS students earned a high school diploma.

FY18 Budget Protects Academic Achievements

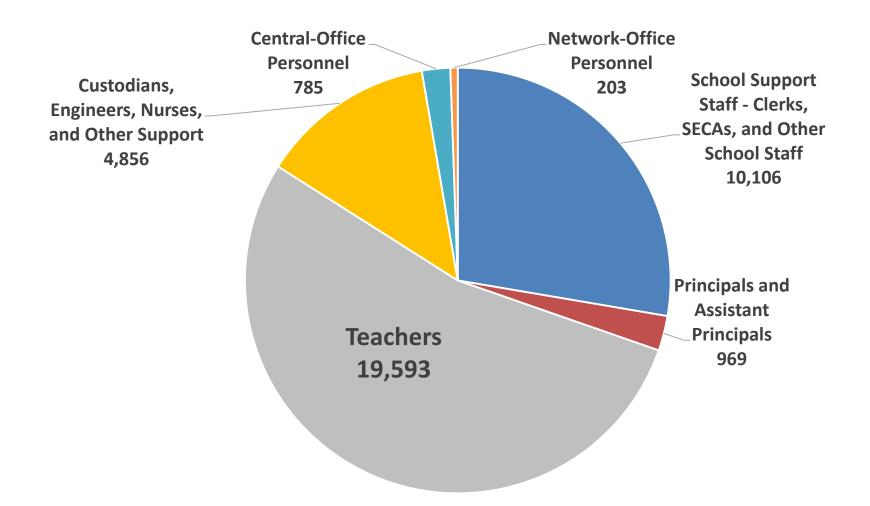


- CPS students outpace nationwide peers in graduation rate growth. While students nationally achieved a record high graduation rate of 83.2 percent for the 2014-15 school year, CPS students are outpacing their peers with a graduation rate that is growing more than three times faster than the national rate.
 - The national graduation rate for African American students grew 7.6 points, while CPS' rate went up 12.6 points.
 - The national rate for Hispanic students went up 6.6 points while CPS' rate went up 14.3 points.
- According to a University of Chicago study, roughly 42 percent of CPS graduates enroll in a four-year college or university – quickly approaching the national average of a 44 percent college enrollment rate.
- U.S. News and World Report heralded seven CPS high schools among the top ten schools in Illinois. Five of those schools were also ranked nationally.

97% of Staff Provide Direct Support to Schools

Chicogo

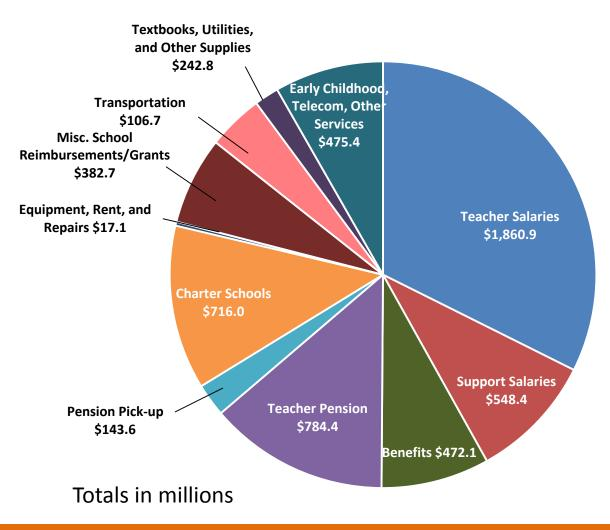
36,511 Total Positions



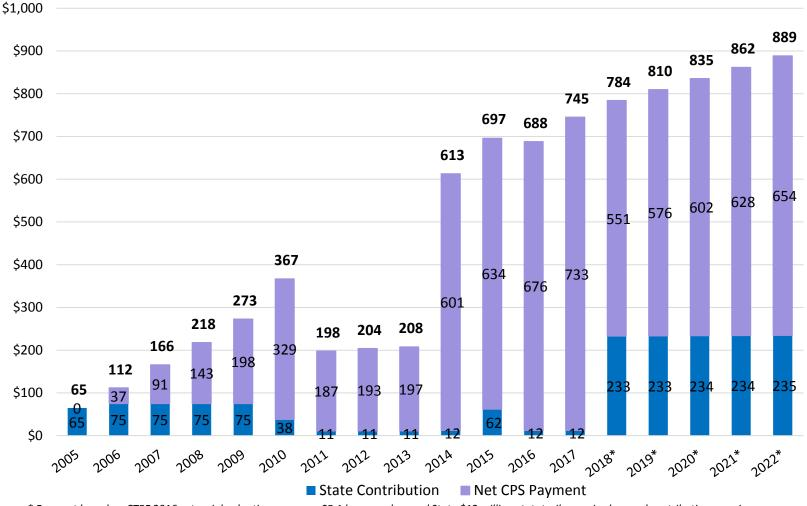
and the schools

FY18 Budget by Type of Spending

FY18 Budget: \$5,750M



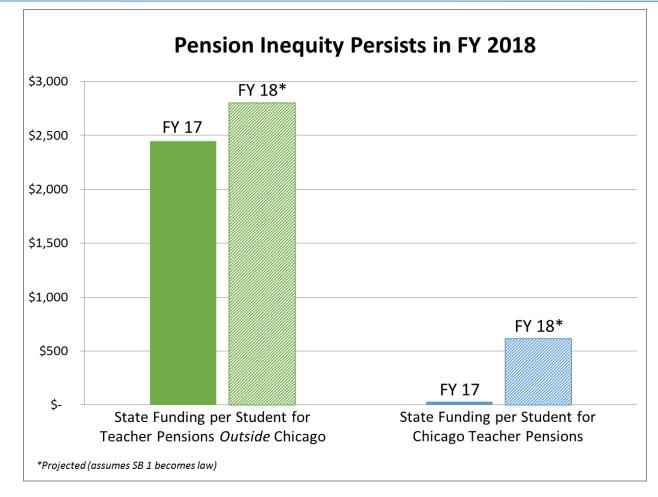
Salaries and benefits account for over 66% of the FY18 Budget. **CPS Required Pension Contributions Grow Dramatically**



* Forecast based on CTPF 2016 actuarial valuation; assumes SB 1 becomes law and State \$12 million statutorily-required annual contribution remains

State Contribution for Teacher Pensions





- CPS is the only school district in the State to fund its own pensions
- In FY17, the State contributed \$32 per CPS child for pensions versus \$2,447 per child to schools outside of CPS

Children Schools

FY18 Capital Budget

- The FY18 capital budget is \$136M of largely emergency facilities repair and deferred maintenance
- In FY17, the Board approved a \$938M multi-year capital plan
 - This capital plan included \$194M of deferred maintenance projects, currently in the works
- CPS may seek to approve a supplemental capital plan
 - Additional clarity around SB1 and the other City local resources will help determine funding sources

| Total FY2018 Capital Plan | Ś | | 126 | ,234,433 | |
|----------------------------------------------------|----|-------------|-----|----------------|--|
| FY2018 Project Totals | \$ | 129,234,433 | \$ | 7,000,000 | |
| Potential Funding for Externally Funded Projects | \$ | - | \$ | 7,000,000 | |
| Environmental Investigation for Potential Property | \$ | 200,000 | | | |
| Legal Fees | \$ | 800,000 | | | |
| CPS Personnel | \$ | 918,433 | | | |
| Cost Estimator | \$ | 750,000 | | | |
| Program Management & Design | \$ | 10,250,000 | | | |
| Capital Project Support Services | \$ | 12,918,433 | \$ | - | |
| Critical School Security Equipment | \$ | 2,000,000 | | | |
| Accounts Payable System Emergency Upgrade | \$ | 900,000 | | | |
| Server Upgrade | \$ | 186,000 | | | |
| Disaster Recovery | \$ | 250,000 | | | |
| Firewall Replacement | \$ | 850,000 | | | |
| Student Information Systems Implementation | \$ | 3,130,000 | | | |
| IT & Security Investments | \$ | 7,316,000 | \$ | - | |
| Maintenance Priorities | \$ | 6,000,000 | | | |
| Emergency/Unanticipated Facility Repairs | \$ | 30,000,000 | | | |
| Priority Roof/Envelope/Mechanical Projects | \$ | 73,000,000 | | | |
| Facility Needs | \$ | 109,000,000 | \$ | - | |
| Project | | CPS Funded | | Outside Funded | |