### Chicago Public Schools Degree Attainment & Chicago Higher Education Compact



### December, 2014





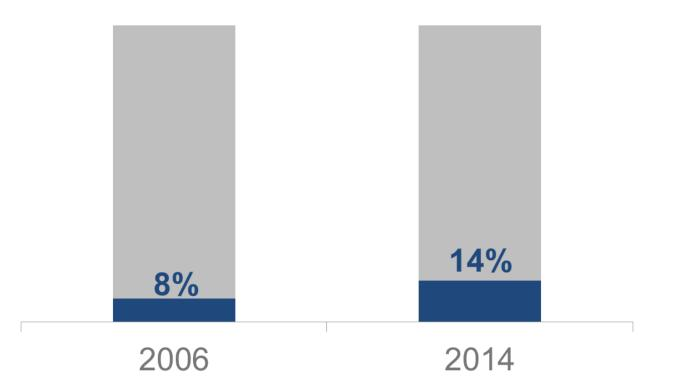
#### Part I: District Overview

December 17, 2014



TODAY'S STORY

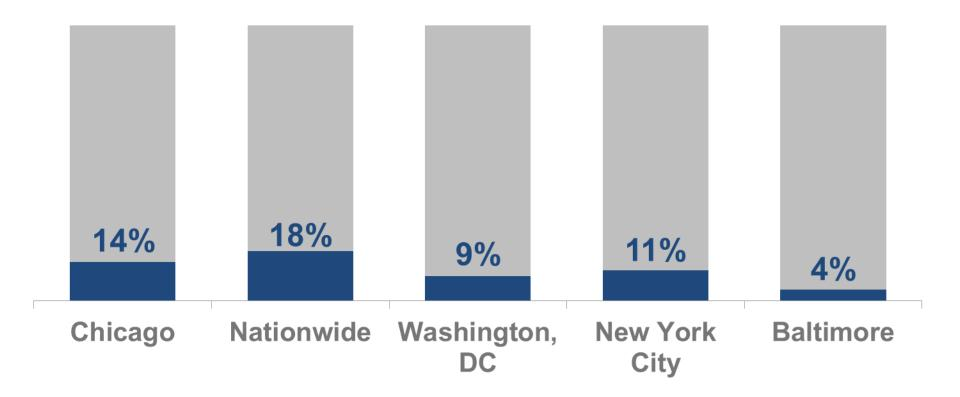
### How many CPS 9<sup>th</sup> graders earn a bachelor's degree?







### How does Chicago compare?







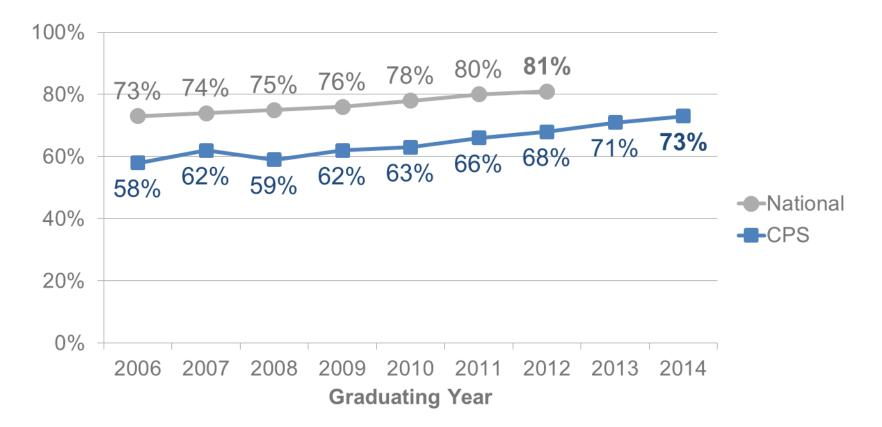
### The increase from 8 to 14% is driven by:

- Dramatic increase in high school graduation
- Moderate increase in college enrollment
- Slight increase in college graduation





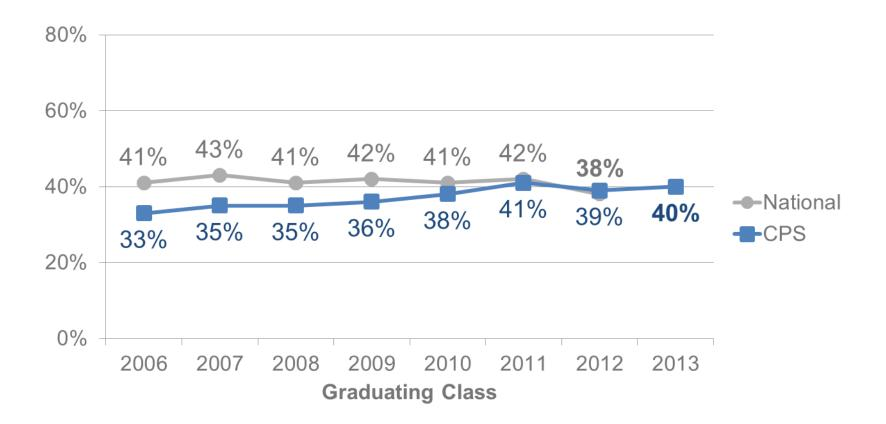
## The CPS high school graduation rate has improved dramatically







## The CPS four-year college enrollment rates have improved moderately







#### **College graduation rates have not improved much**

CPS	49%	Slight increase
National	59%	No real change





## College qualifications have improved slightly among CPS graduates

	2006	2013
Average ACT score	17.6	18.4
Average cumulative GPA	2.3	2.5





## Institutional graduation rates remain low at the colleges CPS graduates attend

College	Graduation Rate (%)	URM Grad Rate (%)
UIC	58	47
NEIU	21	17
UI-UC	84	72
NIU	54	32
SIUC	48	31
DePaul	68	61
Chicago State	21	20
Columbia College	41	30
WIU	54	45
ISU	71	50





## Graduation rates vary widely, even among colleges that accept similarly qualified students

College	Graduation Rate (%)	URM Grad Rate (%)	Selectivity
UIC	58	47	Selective
NEIU	21	17	Somewhat Selective
UI-UC	84	72	Very Selective
NIU	54	32	Somewhat Selective
SIUC	48	31	Somewhat Selective
DePaul	68	61	Selective
Chicago State	21	20	Somewhat Selective
Columbia College	41	30	Non-Selective
WIU	54	45	Somewhat Selective
ISU	71	50	Selective





- CPS has made real progress in high school graduation and college enrollment.
- Where we need to improve:
  - Continue helping students be better qualified for college
  - Focus more on postsecondary institutional graduation rates as an important factor in choosing a college
  - Developing better supports in higher ed to ensure students complete college





#### THIS IS JUST THE BEGINNING



**District Overview** 





What matters for college success **School Reports** 



**Interactive Tool** 





# CPS has established a Compact with Institutes of Higher Education → The Chicago Higher Education Compact

#### The Goal: "3 out of 5 by 2025" = 60% CPS 4-year College Graduation Rate by 2025

Columbia College Chicago DePaul University Dominican University Eastern Illinois University Illinois Institute of Technology Illinois State University Moraine Valley Community College National Louis University Northeastern Illinois University



Institutes of Higher Education

Illinois Board of Higher Education Consortium on Chicago School Research Chicago Collaborative for Undergraduate Success Higher Learning Commission: North Central Association Thrive Chicago

Advisory Organizations

